

# License Activation Manual ZKBio WDMS

Date: December 2021

Software Version: 8.0.5

Doc Version: 1.0

English

Thank you for choosing our product. Please read the instructions carefully before operation. Follow these instructions to ensure that the product is functioning properly. The images shown in this manual are for illustrative purposes only.



For further details, please visit our Company's website www.zkteco.com.

# Copyright © 2021 ZKTECO CO., LTD. All rights reserved.

Without the prior written consent of ZKTeco, no portion of this manual can be copied or forwarded in any way or form. All parts of this manual belong to ZKTeco and its subsidiaries (hereinafter the "Company" or "ZKTeco").

## **Trademark**

**ZKT** is a registered trademark of ZKTeco. Other trademarks involved in this manual are owned by their respective owners.

## Disclaimer

This manual contains information on the operation and maintenance of the ZKTeco equipment. The copyright in all the documents, drawings, etc. in relation to the ZKTeco supplied equipment vests in and is the property of ZKTeco. The contents hereof should not be used or shared by the receiver with any third party without express written permission of ZKTeco.

The contents of this manual must be read as a whole before starting the operation and maintenance of the supplied equipment. If any of the content(s) of the manual seems unclear or incomplete, please contact ZKTeco before starting the operation and maintenance of the said equipment.

It is an essential pre-requisite for the satisfactory operation and maintenance that the operating and maintenance personnel are fully familiar with the design and that the said personnel have received thorough training in operating and maintaining the machine/unit/equipment. It is further essential for the safe operation of the machine/unit/equipment that personnel has read, understood and followed the safety instructions contained in the manual.

In case of any conflict between terms and conditions of this manual and the contract specifications, drawings, instruction sheets or any other contract-related documents, the contract conditions/documents shall prevail. The contract specific conditions/documents shall apply in priority.

ZKTeco offers no warranty, guarantee or representation regarding the completeness of any information contained in this manual or any of the amendments made thereto. ZKTeco does not extend the warranty of any kind, including, without limitation, any warranty of design, merchantability or fitness for a particular purpose.

ZKTeco does not assume responsibility for any errors or omissions in the information or documents which are referenced by or linked to this manual. The entire risk as to the results and performance obtained from using the information is assumed by the user.

ZKTeco in no event shall be liable to the user or any third party for any incidental, consequential, indirect, special, or exemplary damages, including, without limitation, loss of business, loss of profits, business interruption, loss of business information or any pecuniary loss, arising out of, in connection with, or

relating to the use of the information contained in or referenced by this manual, even if ZKTeco has been advised of the possibility of such damages.

This manual and the information contained therein may include technical, other inaccuracies or typographical errors. ZKTeco periodically changes the information herein which will be incorporated into new additions/amendments to the manual. ZKTeco reserves the right to add, delete, amend or modify the information contained in the manual from time to time in the form of circulars, letters, notes, etc. for better operation and safety of the machine/unit/equipment. The said additions or amendments are meant for improvement /better operations of the machine/unit/equipment and such amendments shall not give any right to claim any compensation or damages under any circumstances.

ZKTeco shall in no way be responsible (i) in case the machine/unit/equipment malfunctions due to any non-compliance of the instructions contained in this manual (ii) in case of operation of the machine/unit/equipment beyond the rate limits (iii) in case of operation of the machine and equipment in conditions different from the prescribed conditions of the manual.

The product will be updated from time to time without prior notice. The latest operation procedures and relevant documents are available on <a href="http://www.zkteco.com">http://www.zkteco.com</a>.

If there is any issue related to the product, please contact us.

# **ZKTeco Headquarters**

Address ZKTeco Industrial Park, No. 32, Industrial Road,

Tangxia Town, Dongguan, China.

Phone +86 769 - 82109991

Fax +86 755 - 89602394

For business related queries, please write to us at: <a href="mailto:sales@zkteco.com">sales@zkteco.com</a>.

To know more about our global branches, visit www.zkteco.com.

# About the Company

ZKTeco is one of the world's largest manufacturer of RFID and Biometric (Fingerprint, Facial, Finger-vein) readers. Product offerings include Access Control readers and panels, Near & Far-range Facial Recognition Cameras, Elevator/Floor access controllers, Turnstiles, License Plate Recognition (LPR) gate controllers and Consumer products including battery-operated fingerprint and face-reader door locks. Our security solutions are multi-lingual and localized in over 18 different languages. At the ZKTeco state-of-the-art 700,000 square foot ISO9001-certified manufacturing facility, we control manufacturing, product design, component assembly, and logistics/shipping, all under one roof.

The founders of ZKTeco have been determined for independent research and development of biometric verification procedures and the productization of biometric verification SDK, which was initially widely applied in PC security and identity authentication fields. With the continuous enhancement of the development and plenty of market applications, the team has gradually constructed an identity authentication ecosystem and smart security ecosystem, which are based on biometric verification techniques. With years of experience in the industrialization of biometric verifications, ZKTeco was officially established in 2007 and now has been one of the globally leading enterprises in the biometric verification industry owning various patents and being selected as the National High-tech Enterprise for 6 consecutive years. Its products are protected by intellectual property rights.

#### About the Manual

This manual introduces the operations of ZKBio WDMS License Activation.

All figures displayed are for illustration purposes only. Figures in this manual may not be exactly consistent with the actual products.

# **Document Conventions**

Conventions used in this manual are listed below:

## **GUI Conventions**

For Software				
Convention	Description			
Bold font	Used to identify software interface names e.g. <b>OK</b> , <b>Confirm</b> , <b>Cancel</b> .			
>	Multi-level menus are separated by these brackets. For example, File > Create > Folder.			
For Device				
Convention	Description			
<>	Button or key names for devices. For example, press < OK>.			
[]	Window names, menu items, data table, and field names are inside square brackets. For example, pop up the [New User] window.			
1	Multi-level menus are separated by forwarding slashes. For example, [File/Create/Folder].			

## Symbols

Convention	Description
	This represents a note that needs to pay more attention to.
9	The general information which helps in performing the operations faster.
*	The information which is significant.
•	Care taken to avoid danger or mistakes.
$\triangle$	The statement or event that warns of something or that serves as a cautionary example.

# **Table of Contents**

1 OVERVIEW		VERVIEW	. 6
2	1.14	CENSE INFORMATION	6
_		CLIGE IN ORMATION	
2	.1	ONLINE ACTIVATION	8
2	2	OFFLINE ACTIVATION	10



# 1 Overview

WDMS 8.0.4 version is upgraded on the basis of WDMS 8.0.3 version. The existing functions have been optimized, and new functions such as **Auto Import** have been added.

WDMS provides unified management to customers in terms of time management and operational safety. It helps the customers to continuously improve safety management by affording a simple and efficient platform that can manage all the time and security-related aspects at a single instance.

## **Features**

- With a powerful data handling capacity, the system can manage the attendance data of 10,000 employees.
- The visual and reliable operating procedure gives you years of attendance management experience.
- Automatic user management makes the system simpler and more efficient.
- The hierarchical management ensures user data security.
- The real-time data processing system ensures data availability to the administrators at any time.

# **2** License Information

The user can view the software version and license details in the **About** option. It also provides numerous facilities such as:

- Online Activation
- Offline Activation
- License Update
- Export & Import License

You can also download the fingerprint driver for using the USB fingerprint reader through your PC.

Below are the two methods to go to the **About** interface:

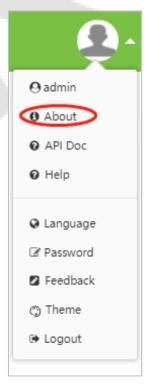
## Method 1

On the **Login** page, click **About** to view the details about the software.

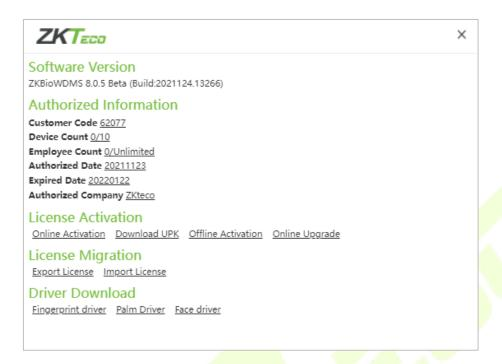


## Method 2

Login to the WDMS software, and click . Then select **About** from the menu list.



#### **About the Software**

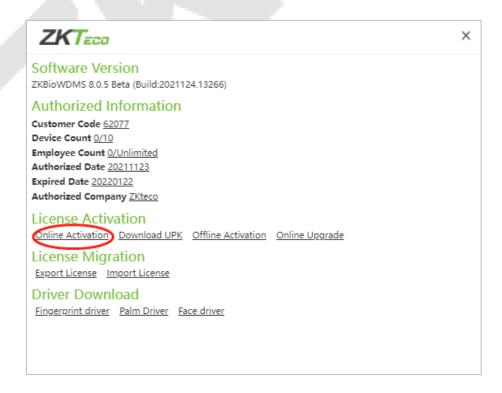


## 2.1 Online Activation

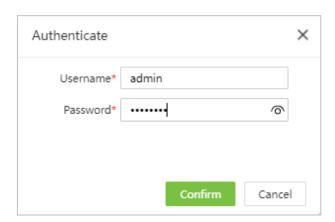
This method is used for activating the software with an internet connection. In the case of software reinstallation, please use the same method to activate the software again.

Before using this function, you should get the **.xml** document from your dealer for online activation.

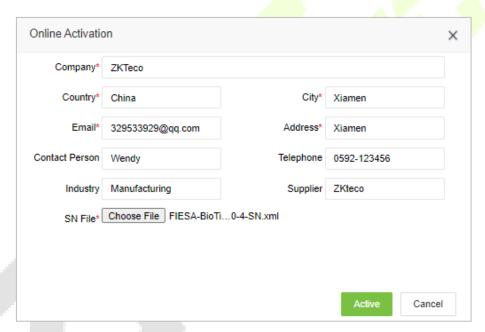
1. On the **About** interface, click **Online Activation** to perform the online license activation process.



On the Authenticate window, enter the Username and Password.



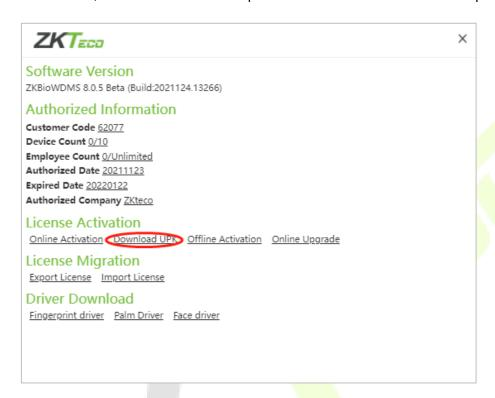
- 3. On the **Online Activation** window, fill in the necessary registration information.
- 4. On the **SN File** field, click **Browse** to select the xml file **XX\_SN.xml** received from the sales team, and then click **Active** to activate your software.



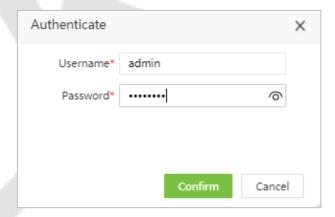
## 2.2 Offline Activation

The offline activation method is used when the system is disconnected from the network.

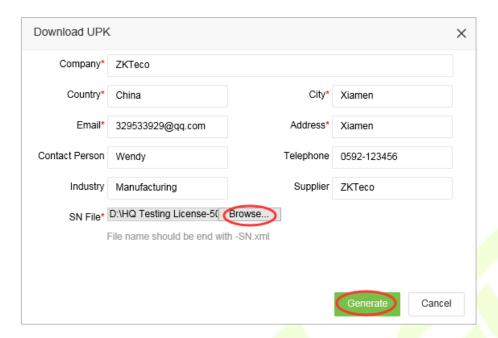
1. On the **About** interface, click **Download UPK** to perform the offline license activation process.



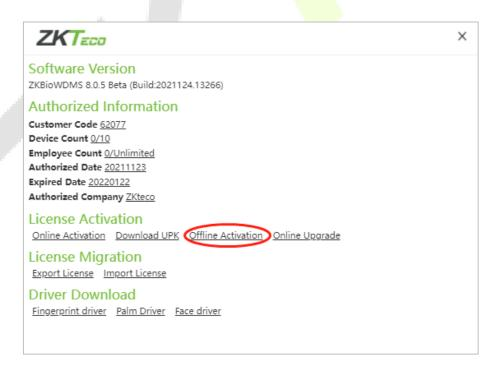
On the Authenticate window, enter the Username and Password.



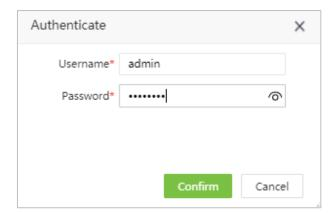
- 3. In the next window, fill in the necessary registration information.
- 4. On the **SN File** field, click **Browse** to select the xml file **XX\_SN.xml** received from the sales team, and then click **Generate** to generate the **XX\_UPK.xml** file.



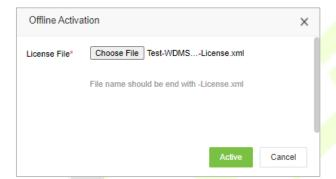
- 5. Once the XX\_UPK.xml file is generated, you may access the following website to obtain the XX License.xml file.
- 6. It is recommended to access the <a href="https://www.zkteco.com/en/Index/Service/license\_active.html">https://www.zkteco.com/en/Index/Service/license\_active.html</a> link, as it is faster and saves your time.
- 7. Or, you may have to send the XX\_UPK.xml file back to the sales team. Then the team will send you the corresponding XX\_License.xml file.
- Once you receive the XX\_License.xml xml file, on the About interface, click Offline Activation.



9. On the **Authenticate** window, enter the Username and Password to process the offline activation.



10. On the **Offline Activation** window, click **Browse** to select the file **XX\_License.xml**, and then click **Active** to activate your software successfully.



ZKTeco Industrial Park, No. 32, Industrial Road,

Tangxia Town, Dongguan, China.

Phone : +86 769 - 82109991

Fax : +86 755 - 89602394

www.zkteco.com



Copyright © 2021 ZKTECO CO., LTD. All Rights Reserved.